Financial Results Presentation

First Half for FYE Mar. 2023

November 9, 2022

Stock code: 6879

https://www.imagicagroup.co.jp/



Contents of Today's Presentation

- I First Half Financial Results Summary for FYE Mar. 2023
- **II** Progress on Mid-Term Plan "G-EST 2025"

Nobuo Fuse, Representative Director, President

G-EST means: From four key strategies

G: The "3 Gs," Growth, Global, and Group

E: E2E and Live **E**ntertainment (global E2E business, live entertainment business)

S: System (Imaging Systems & Solutions business)

T: Transformation (Transformation business)

^{*} Fiscal years in this presentation are abbreviated as follows: Fiscal year ended March 31, 2023 → FYE Mar. 2022

Key Points of Financial Results

1

Company-wide operating income before goodwill amortization was approximately 2.2 billion yen, an increase of 1.0 billion yen from the previous year

2

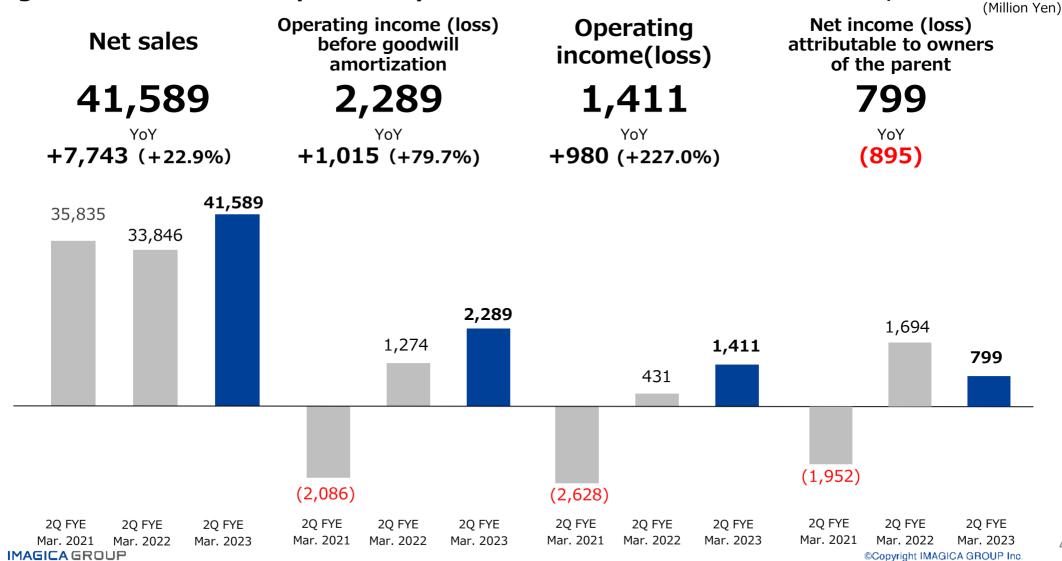
Production Services continues to be driven by overseas demand, with profit increasing by 1.0 billion yen from the previous year

3

Net income attributable to owners of the parent decreased by 800 million yen due to an increase in income taxes and the absence of extraordinary income recorded in the previous year

Highlights of Financial Results

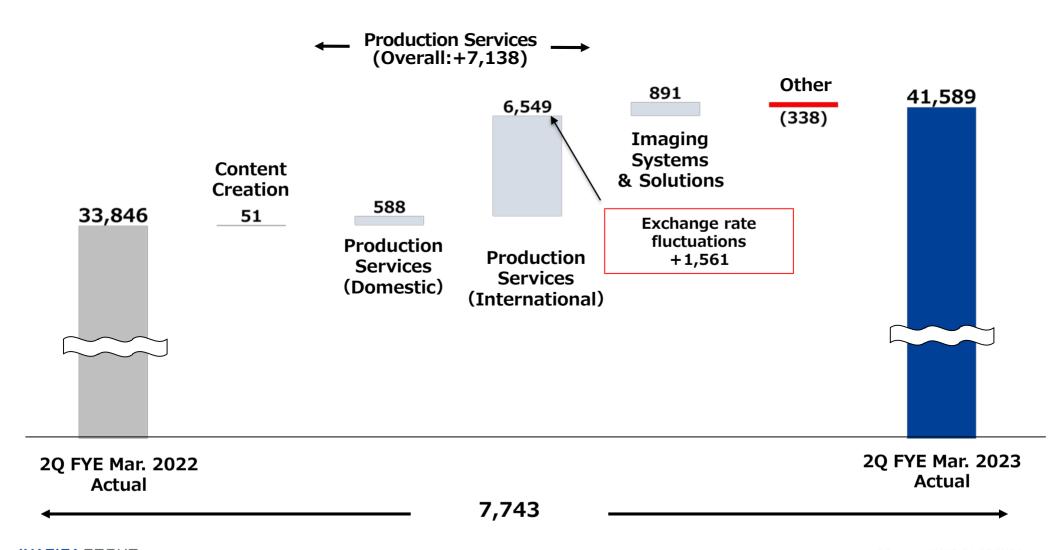
 The company secured a significant increase in both sales and profits. Net income declined from the previous year due to the absence of extraordinary gains recorded in the previous year and an increase in income taxes, etc.



Analysis of Increase/Decrease in Net Sales (YoY)

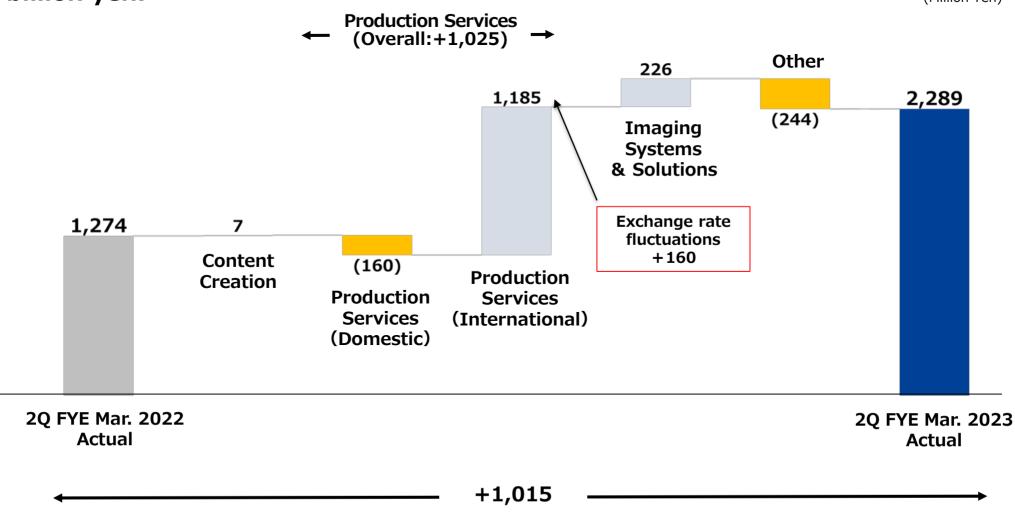
• Sales increased in all segments, especially Production Services (International), in which sales increased by 6.5 billion yen.

(Million Yen)

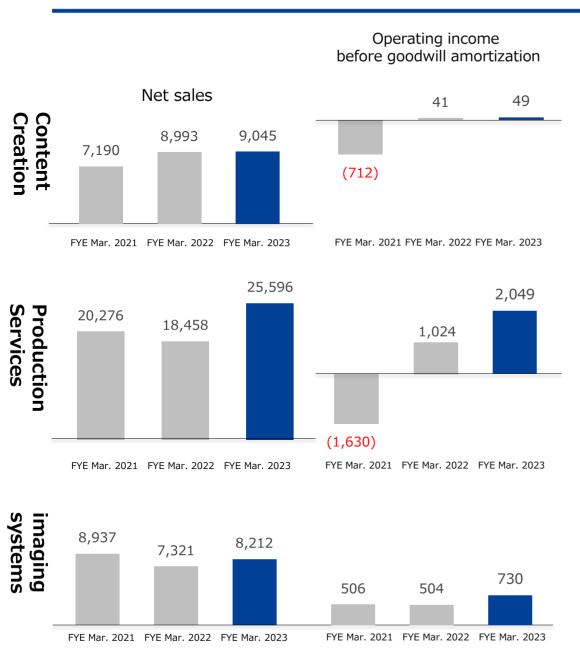


Analysis of Increase/Decrease in Operating Income before goodwill amortization (YoY)

• Profit increased by 1.0 billion yen in Production Services and 200 million in Imaging Systems & Solutions. On a consolidated basis, profit increased by 1.0 billion yen.



Overview by Segment (FYE Mar. 2021-2023 1H actual)



(Unit: million yen)

Increase in sales and profit

- ✓ Robust net sales in feature film, drama, and TV commercial production
- ✓ In anime production, gross profit improved

Increase in sales and profit

- ✓ Overseas: Strong results in E2E services for video streaming service providers
- ✓ Domestic: Strong results in E2E services and postproduction services, but fixed costs associated with site relocation increased

Increase in sales and profit

- Broadcast Imaging Systems & Solutions, Image
 Processing LSI, and optical measurement
 remained strong
- ✓ Orders for high-speed cameras were solid, but net sales were flat YoY due to reasons including shortages of semiconductors

IMAGICA GROUP

©Copyright IMAGICA GROUP Inc.

FYE Mar. 2023: Full-year forecasts

•The impact of the semiconductor shortage is still unclear, and there was a special demand in the second half of the previous year, so the full-year forecast remains unchanged.

	FYE Mar.2022	FYE Mar.2023			
(Million yen)	Actual	Financial forecast	YoY change	YoY change	
Net sales	80,184	88,000	7,816	9.7%	
Operating income before goodwill amortization	5,131	5,200	69	1.3%	
(Profit margin)	6.4%	5.9%			
Operating income	3,417	3,600	183	5.3%	
(Profit margin)	4.3%	4.1%			
Ordinary income	3,934	3,300	(634)	(16.1%)	
Net income attributable to parent company shareholders	2,729	2,100	(629)	(23.0%)	
Net income per share (yen)	61.49	47.30	(14.19)	(23.0%)	

Contents of Today's Presentation

- I First Half Financial Results Summary for FYE Mar. 2023
- **II** Progress on Mid-Term Plan "G-EST 2025"

Nobuo Fuse, Representative Director, President

G-EST means: From four key strategies

G: The "3 Gs," Growth, Global, and Group

E: E2E and Live **E**ntertainment (global E2E business, live entertainment business)

S: System (Imaging Systems & Solutions business)

T: Transformation (Transformation business)

^{*} Fiscal years in this presentation are abbreviated as follows: Fiscal year ended March 31, 2023 → FYE Mar. 2022

(Re-posting) Mid-Term Plan "G-EST 2025"

Become a Group consisted of a balanced, highly profitable businesses that is resilient even under adverse circumstances

<Key Strategies>

Expand "Global E2E" Business

2. Establish a new Live Entertainment business

3.
Generate Additional
Business Value in
the Imaging
Systems &
Solutions business

4.
Complete
Transformation in
the
"Transformational
business"

<Strategic Measures>

Achieve company transformation through DX

Strengthen R&D capabilities

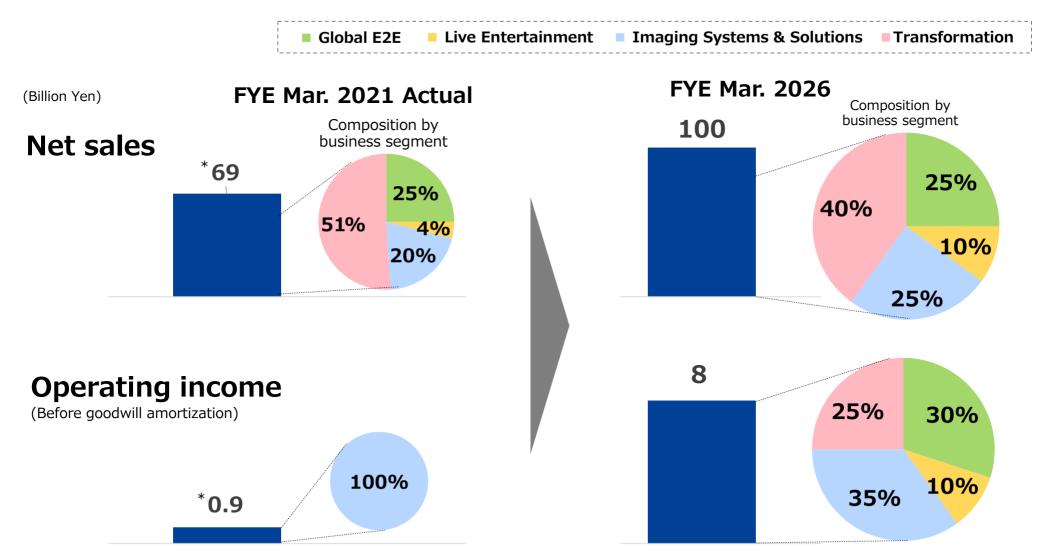
Secure & activate talented employees

< Resolve Social Challenges and Achieve Sustainable Growth>

SDGs initiatives

(Re-posting) Financial Goals in the Mid-Term Plan "G-EST 2025"

Targeting to become a balanced business structure



^{*}Net sales and operating income for FYE Mar. 2021 were adjusted for the impact from a change in accounting policies in overseas M&A and the Imaging Systems & Solutions business, for purposes of comparison.

IMAGICA GROUP

FYE Mar. 2023 Highlights and Progress as of 1H

1

3

Growth investments for 2025 will be carried out (approx. 3.5 billion yen)



Growth investments are progressing according to plan. The expansion of overseas sites in the Global E2E Business is scheduled for completion by the end of the year

For net sales in the Global E2E Business, the live entertainment business and the Transformational Business, we aim to exceed levels in the Mid-Term Plan



All businesses are making steady progress toward exceeding the levels of the Mid-Term Plan

In the Imaging Systems Business, we aim to improve profitability and increase sales and profit



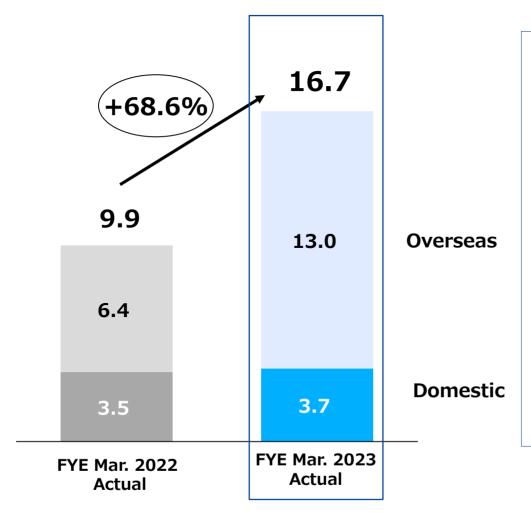
1H: 15% increase in sales; 2.2-point increase in operating margin; 8.7% actual

Expand Global E2E Business

•Strong overseas performance led to a significant YoY increase of +68.6%

(billion yen)





FYE Mar. 2023 Progress Report

- ✓ Overseas site expansion is proceeding in line with the Mid-Term Plan
 - (1) Site expansion is scheduled for completion within the year
 - (2) Additional development of in-house IT systems is also progressing
- Movements in the video streaming market

Demand remains strong due to increase in distribution platforms and increase in non-English speaking productions

Pixelogic Progress in site expansion

·Completion of construction expected within FYE Mar. 2023

Details of expansion progress Headquarters and all service function sites 90% U.S. 1st floor expansion and expansion of audio-related LA **Completion** equipment ✓ Site for sales and all service functions for European December: United Scheduled for Kingdom customers London completion Expansion of service-related facilities and office space Technology development site for the original IT system "pHelix" November: **Egypt** In addition to the development site functions, service provision capabilities are Scheduled for Cairo under expansion completion ✓ Office relocation and expansion in line with strengthening of service functions Site for production of English master files that are the base for subtitling/dubbing December: South In addition to English-related services, capabilities for provision of other services Scheduled for **Africa** are being expanded. Office relocation and expansion in line with strengthening of **Cape Town** completion personnel and service functions Acquisition of local dubbing studio in May 2022 to strengthen dubbing services South In progress Office relocation and expansion to strengthen subtitling and dubbing service Korea capabilities

Construction

Movements in the global video streaming market

 Demand continues to grow due to an increase in the number of distribution platforms and the number of non-English works

1. Increase in distribution platforms

Since 2020, own-brand distribution platforms for major Hollywood studios have increased and competition has intensified

Start of			Distribution	
distribution	Brand		Platform	
2006	amazon	\Rightarrow	prime video	
2007	_		NETFLIX	
2008	20	\Rightarrow	hulu	
2019	DIENER	\Rightarrow	DISNEP+	
2020		\Rightarrow	Max	
2020	UNIVERSAL	\Rightarrow	peacock	
2021	Paramount	\Rightarrow	Paramount +	

2. Increased production and distribution of non-English speaking works

Production and distribution of non-English speaking films by Disney, Netflix, and others have increased

Citation from Nihon Keizai Shimbun electronic edition (September 10, 2022)

Increased investment in content worldwide, connected through locally produced works

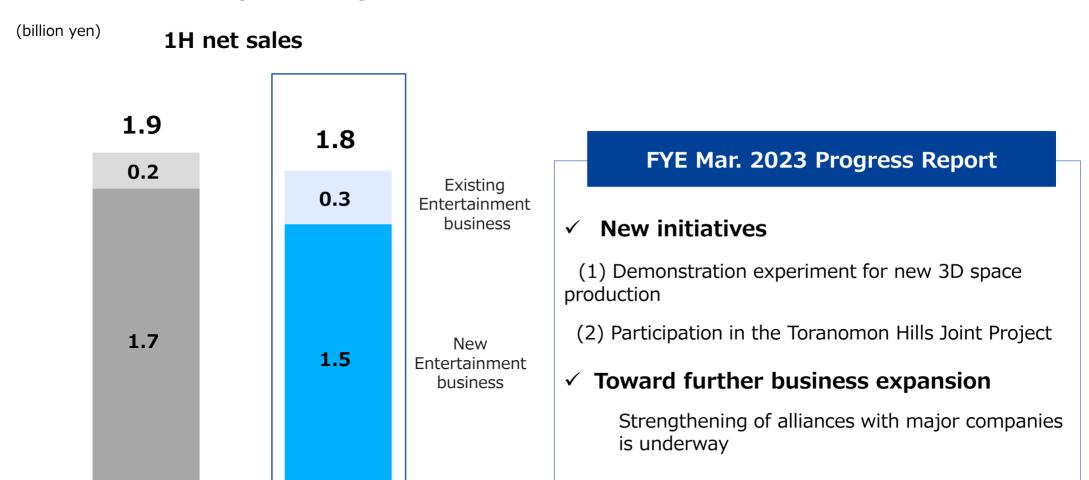
(Previous text omitted)

Competition for users is intensifying and content investment is increasing. Netflix invested \$17.7 billion worldwide in FY2021. Disney CEO Bob Chapek also said the company is increasing content investment. While a general comparison is not possible, in FY2021, TBS' production expenses increased 9% from the previous fiscal year to 96.1 billion yen, while NHK's expenses were 307 billion yen.

Companies are pinning their hopes on locally produced works such as the hit South Korean drama "Squid Game" to help retain users. Netflix plans to distribute 15 original live action films from Japan by 2022. Disney has set a goal of independently producing and distributing over 50 works in the Asia-Pacific region by 2023. (Subsequent text omitted)

Establish a new Live Entertainment business

•Net sales decreased, due to the reactionary decline from the special event demand of the previous year



FYE Mar. 2022

Actual

FYE Mar. 2023

Actual

New initiatives for business model construction

High-definition live viewing on wide screen

- ✓ Demonstration experiment of live viewing using vertical imaging and state-of-the-art transparency screens
- ✓ Cooperation from Digital Innovation City Council (Tokyo) and Mori Building



Toward joint business development with the Tokyo Metropolitan Government, Mori Building, local governments, and major companies

Experiential theme park

Join in projects through a consortium of 11 companies to create and communicate new urban experiences and content

























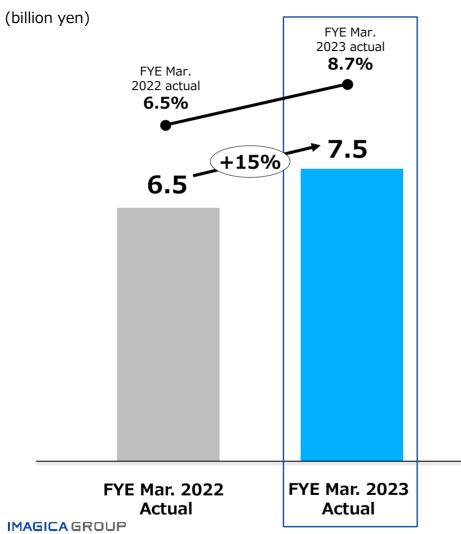
Toward the realization of an Urban **Space Metaverse**

17

Generate Additional Business Value in the Imaging Systems & Solutions business

•Net sales increased by 15% YoY; operating margin increased by 2.2 points to 8.7% YoY

1H net sales and operating margin (before goodwill amortization)



FYE Mar. 2023 Progress Report

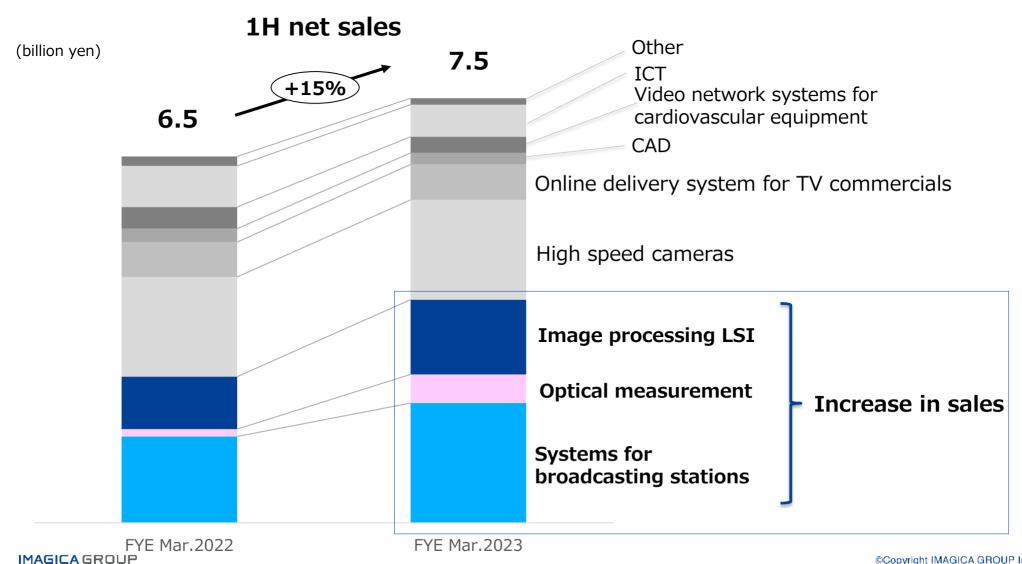
- ✓ Niche Top Business: High-speed cameras
 - (1) Orders for two new products are strong
- (2) Stabilization of semiconductor supply will require time
- ✓ Optical Measurement Business
 - (1) Optical elements: Orders for 5G are expanding
- (2) Optical measurement: Recovery in business targeting the U.S. and China
- ✓ Systems for broadcasting stations

Two new services are under proposal and development

- (1) Automatic Broadcasting Control System
- (2) Virtual broadcasting system

Imaging Systems & Solutions Business: Sales breakdown by business (1H,actual)

· Sales increased in Systems for broadcasting stations, Optical Measurement, and **Image Processing due to robust orders**



High-speed cameras: New products launched

 Released two new products in two years (since FYE Mar. 2021); orders are steadily being received

Compact Lightweight

Launched April 5: FASTCAM Nova S20

Industry-leading shooting speed

1.1 million frames/second

Lightweight model

1/3 of weight of past models

Shock-resistant sealed enclosure



• Easy to carry; enables high-speed outdoor shooting



Applications: electrode welding experiments for EV rechargeable batteries, etc.

Customers: Automobile manufacturers

Picture: Electrode welding experiment

High-resolution

Launched August 4:

FASTCAM Nova R5-4K, R3-4K

Compared to past products

2.3x enhanced resolution

→ Achieves **4K resolution**

Shooting speed at 4K resolution

1,250 frames/second



• Enables high-quality shooting with a high angle of view



Applications: Airflow analysis for aircraft wings, etc.

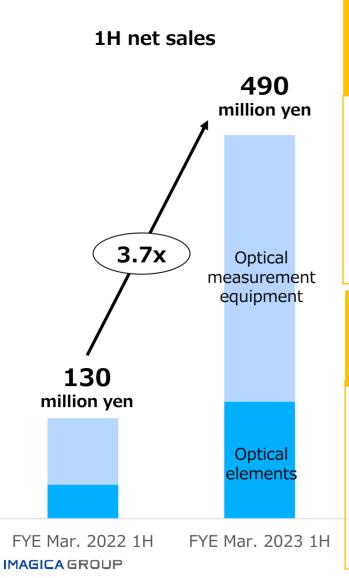
Customers: Aircraft manufacturers

Picture: Airflow analysis using helicopter rotors

20

Optical measurement business

• Net sales of both optical elements and optical measurement equipment increased significantly due to recovery in capital investments.



Optical elements

Expansion in fields including high-speed optical communications and semiconductor inspection, using state-of-the-art photonic crystal optical control technology

- ✓ Orders recovered due to selection as elements for devices for 5G optical communications
- ✓ Promotion of sales activities to develop new markets
 - (1) Start of promotion for 6G optical communications
 - (2) Introduction of prototypes with a view for entering the laser processing market



Optical measurement equipment

Expansion of optical measurement systems incorporating proprietary optical elements into applications including LCD film production and inspection

- ✓ Robust sales for applications including inspection of plastic lenses for smartphones in the U.S. and China
- ✓ Future Prospects
 - 1) Expansion into new fields such as autonomous driving-related parts inspection
 - 2) Strengthening of sales in Europe and the U.S.

Polarization measurement equipment PA/WPA

Systems for broadcasting stations

• Two new services for broadcasting stations are under development

Automatic Broadcasting Control System

✓ A system that automates the management, editing, and sending of news program imaging materials



Pilot operation is underway for packaged programs such as news

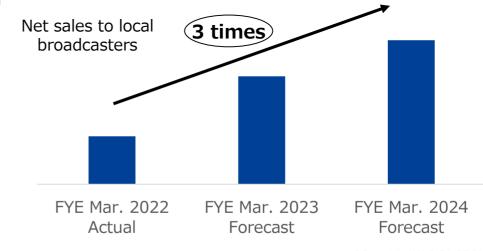
Virtual broad-casting system

- ✓ A system that creates a CG-based virtual space without the need for sets in studios
- Enables imaging direction not possible on actual studio sets, with applicability to weather forecasting, news, sports programs, etc.



- Local broadcasters are increasingly adopting the system
- ✓ Planned 2023 net sales are to be 3 times the net sales of 2021

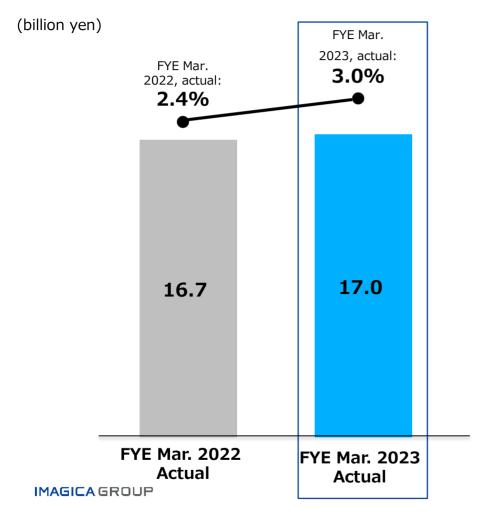




Complete Business Transformation

•Operating margin increased by 0.6 points to 3.0% due to improvement of gross margin in anime production, etc.

1H net sales and operating margin (before goodwill amortization)



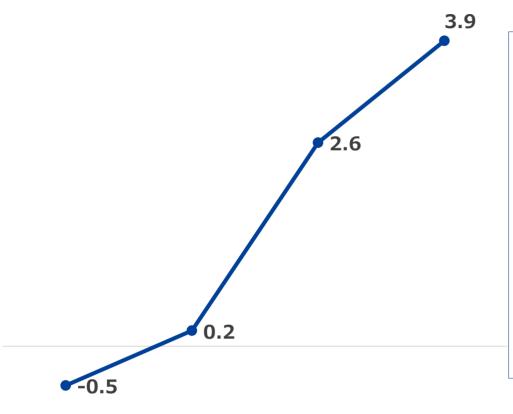
FYE Mar. 2023 Progress Report

- ✓ Improvement of gross margin in the Anime Production Business
- ✓ Promotion of creation of original IPs
- ✓ Content production for video streaming service providers

Improvement of gross margin in the Anime Production Business

 Gross margin has improved significantly since bottoming out in FYE Mar. 2020 (COVID-19 pandemic)

With the TV Anime Production Business FYE Mar. 2019 gross margin as 1, the graph shows a comparison of the increases and decreases in profit for each fiscal year



Factors behind improvement in gross margin

- Strict management of per-production earnings
- Improvement of efficiency of anime production sites


Through full digitalization of anime production, etc., promotion of efficiency at production sites

✓ Reduction of fixed costs

Reduction in floor space through establishment of remote work systems and digitalization of document management

Strengthening of earnings base through expansion of original IPs

• We aim to develop varied original IPs and strengthen our earnings base



©P.I.C.S./Odogawa Transportation Partners

"ODD TAXI"

April 2021 TV anime broadcast April 2021 Distribution on Amazon Prime (Currently being distributed on other platforms)

April 2022 Feature film production

Following feedback to TV anime broadcasts, we are expanding operations of feature film production, events, exhibitions, stage productions, etc.



"The Apothecary Diaries"

- ·Hero Bunko published by Shufunotomo Infos Co., Ltd.
- •From 2017: Comic book adaptation and licensing out
- •Series cumulative total: **18 million copies**
- *Includes comics and paperbacks

Further development is being planned



BULLBUSTER

©P.I.C.S.

"BULLBUSTER"

An original project developed solely by P.I.C.S. Co., Ltd.; two novelization volumes from KADOKAWA are available



Further development is being planned



published by Shufunotomo Infos Co., Ltd.)

"Restaurant to Another World"

- ·Hero Bunko published by Shufunotomo Infos Co., Ltd.
- •2016: Comic book adaptation and licensing out

2021: TV anime second series aired through OLM production

Further development is being planned

(Written by Junpei Inuzuka, illustrated by Katsumi Enami, published by Shufunotomo Infos Co., Ltd.)

IMAGICA GROUP

SDGs: Advancing initiatives aligned with three themes

- Group-wide SDG-related activity: Hands-on classes for children
 - ✓ Start of a group-wide project offered together with local communities to provide hands-on classes for children to learn independently through curiosity and inquisitiveness via imaging, and to nurture the ability of children to think and create on their own
 - ✓ We will continuously promote the project under the project name "CREDUCATION® ACADEMY"



Together with local communities, hands-on classes to nurture the ability of children to think and create on their own

"Imaging culture"

X

"Hands-on education"

X

"Communities"

^{* &}quot;CREDUCATION ACADEMY": A term combining "Creative" and "Education". "CREDUCATION" is a registered trademark of IMAGICA GROUP.

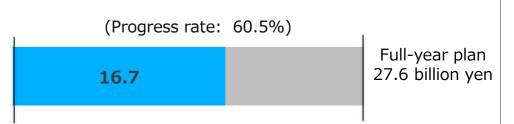
Progress rate by Key Strategy (net sales)

·Overall progress rate of 47% with respect to full-year plan; all businesses progressing according to plan

(billion yen)


Global E2E Business

Services for video streaming service providers continues to do well; site expansion is scheduled for completion by the end of the year, with the aim of expanding orders




Live Entertainment Business

Strengthening of alliances with major companies




Imaging Systems

Stabilization of semiconductor supply for high-speed cameras will take time, but progress is steady overall



Transformation

Progress is underway toward achievement of plans, including improvement of anime earnings and production of content for video streaming



Contact for inquiries:

IMAGICA GROUP Inc.

Corporate Management Department
1-14-2 Kaigan, Minato-ku, Tokyo, 105-0022, Japan

Email: ir@imagicagroup.co.jp

URL : https://www.imagicagroup.co.jp/

DISCLAIMER:

The forward-looking statements for the current and future business periods described in this document are formulated based on the plans and prospects of the Group as of the date on which these materials were disclosed. Actual performance may differ from numerical forecasts due to the uncertainties inherent in the judgments and assumptions made, as well as possibility of future changes that may occur in business management and internal and external circumstances.